

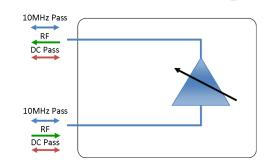
Model Number:

ODU-3014

IP65 ODU Variable Gain Amplifier

850-2150MHz






- 0 to 30dB gain settable in 1dB steps
- Built in regulator
- Requires 24V on RF Cable
- All ports 10MHz and DC pass

Available with RF connector options:

- 50 Ω SMA
- 50 Ω N-type
- 75 Ω F-type



RF Parameters							
ODU-3014		N5N5	F7F7				
Frequency Range		850 - 2150 MHz					
RF Connectors		50Ω N-Type	75Ω F-Type				
Gain* (dB)		0 to 30	0 to 30				
Gain vs Freq. variation (dB)	Тур	± 0.8	± 1.2				
	Max	± 1.2	± 1.5				
Input Return Loss (dB)	Тур	20	14				
	Min	14	9				
Output Return Loss (dB)	Тур	20	14				
	Min	14	9				
Output P1dB GCP** (dB)	Тур	15	15				
	Min	12	12				
Output IP3 (dBm)	Output IP3 (dBm) Typ		30				
Noise Figure (dB)		9	9				
* Gain accuracy up to ± 1.5 dB for 50 ohm & up to ± 3 dB for 75 ohm							

 $^{^*}$ Gain accuracy up to \pm 1.5 dB for 50 ohm & up to \pm 3 dB for 75 ohm ** Gain Compression Point

Broadcast Marine Oil & Gas









www.etlsystems.com



Model Number: ODU-3014

IP65 ODU Variable Gain Amplifier

Environmental							
Operating Case Temperature		-10°C to +55°C					
Storage Temperature		-20°C to +85°C					
Location		Indoor / Outdoor IP65* Use					
Humidity	Max	85% non-condensing					
Altitude	Max	10,000 feet					

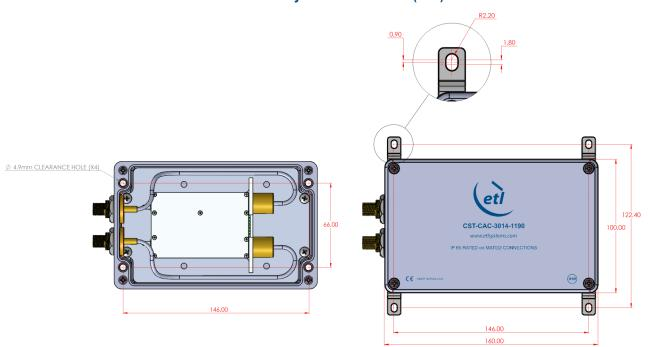
Max Operating Parameters				
Input RF Power	+24dBm (40mW)			
DC Voltage	24V on any RF port			
DC Current	500mA			

^{*}IP65 integrity is maintained by populating all ports with sufficiently rated connectors and that unused ports have IP65 terminators or dust caps when awaiting connection. Dust caps are not sold with this product.

Operation beyond these limits may cause instantaneous and permanent damage.

Gain Setting									
Switch Settings	1	2	3	4	5	6	Notes		
Attenuation	16	8	4	2	1	n/a	Attenuation settings when the selected switch is at ON state		
Max Gain	1	1	1	1	1	n/a	Max gain (0dB attenuation setting)		
Min Gain	0	0	0	0	0	n/a	Min gain (31dB attenuation setting)		

Physical Dimensions (mm)



Note: The specification is subject to regular reviews and will be updated from time to time as part of our continuing product development and improved specification accuracy.

ETL SYSTEMS LIMITED Coldwell Radio Station Madley Hereford England HR2 9NE

TELEPHONE +44 (0)1981 259020 FACSIMILE +44 (0)1981 259021

EMAIL info@etlsystems.com

WEB www.etlsystems.com