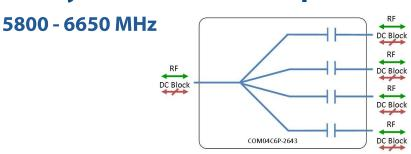


Model Number: COM04C6P-2643

4-Way C-Band Passive Splitter/Combiner



All ports DC blocked

Available with RF connector options:

- 50 Ω SMA
- 50 Ω N-type



RF Parameters				
COM04C6P-2643-XXXX		S5S5	N5N5	
Frequency Range		5800 - 6650 MHz		
RF Connectors		50Ω SMA	50Ω N-Type	
Insertion Loss (dB)	Тур.	1.5	1.5	
	Max	2.2	2.2	
Flatness ± (dB)		1.5	1.5	
Input Return Loss (dB)	Тур.	15	15	
	Min	10	10	
Output Return Loss (dB)	Тур.	18	18	
	Min	10	10	
Isolation (dB)	Тур.	20	20	
Amplitude Balance (dB)		≤0.5	≤0.5	
Phase Balance (Φ)		≤2°	≤2°	
The given Insertion Loss specified is the loss above the theoretical limit for a lossless divider				

Broadcast



Marine Oil & Gas





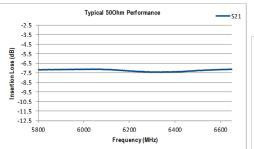
www.etlsystems.com



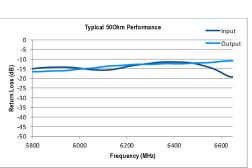
Model Number: COM04C6P-2643

4-Way C-Band Passive Splitter/Combiner

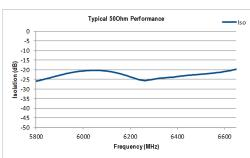
Technical specifications and operating parameters







Return Loss (dB)



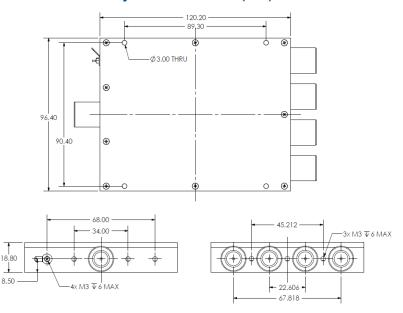
Isolation (dB)

Environmental			
Operating Temperature		0°C to +45°C	
Storage Temperature		-20°C to +75°C	
Location		Indoor use Only	
Humidity	Max.	85% non-condensing	
Altitude	Max.	10,000 feet	

Max Operating Parameters		
Input RF Power	5W as splitter 2W as combiner	
DC Voltage	30V on any RF port	
DC Current	N/A	

Operation beyond these limits may cause instantaneous and permanent damage.

Physical Dimensions (mm)



Note: The specification is subject to regular reviews and will be updated from time to time as part of our continuing product development and improved specification accuracy.

ETL SYSTEMS LIMITED Coldwell Radio Station Madley Hereford England HR2 9NE TELEPHONE +44 (0)1981 259020

EMAIL info@etlsystems.com

FACSIMILE +44 (0)1981 259021

WEB www.etlsystems.com









